

WELCOME TO DOREMA

Established since 1987, for more than 35 years, Dorema have been specialising in the design and manufacturing of quality caravan and motorhome awnings.

As a leading manufacturer within the leisure industry, we source a variety of high-performance materials to produce our fantastic portfolio of products. From lightweight to the most durable, each awning is thoroughly checked prior to receiving its Dorema Quality Certificate. This stamp of approval is a recognised standard that is envied within our industry.

We strive to incorporate the very latest technologies and to introduce those of the future. Each of our awnings are designed to suit the differing needs and demands of today's and tomorrow's campers.

Our passion is to enhance space and create an extra dimension to the joy of camping.

Dorema's collection of awnings caters to all tastes and our nationwide network of dealers are there to assist you in making the right choice.

It does not stop there, our wonderful team in the UK are able to share their wealth of knowledge. They are more than happy to be of assistance and to guide you to your new Dorema awning.

"Your holiday starts here!"









DETAILS QUALITY IS IN THE DETAIL

DOREMA CONTENT

STENCATE OUTDOOR FABRICS

Dorema awnings are manufactured using, world leading, TenCate outdoor fabrics which provide optimal all round protection for years of enjoyment.

DormaTex is coated polyester material, which has been exclusively designed by TenCate for Dorema Awnings.



Doréma only uses the high quality zippers of YKK and Optilon to ensure ease of use for years to come.

S C E NINDUSTRIES

SIOFN is the World market leader in coated technical textiles.

Standard with all Dorema awnings: Draught Skirt / Wheel Arch Cover / Ladder Straps / Heavy Duty Nylon Pegs / Canvas & Frame Bags.



SafeLock System fitted as standard to attach the optional extra SafeLock System Kit.

Caravans

Measure your caravan through the awning rail from ground to ground (A-B-C) as shown in the diagram below. Then check your measurement against the chart. This will provide you with the Dorema awning size required.




Seasonal Caravanners please note:

Dorema strongly recommend that anyone seasonally siting their awning should measure the caravan on the seasonal pitch prior to ordering their awning, (for example, a pitch with decking could alter the awning size required).

	The second second
SIZE	A-MEASUREMENT CM
2	675 – 700
3	700 – 725
4	725 – 750
5	750 – 775
6	775 – 800
7	800 - 825
8	825 - 850
9	850 - 875
10	875 – 900
11	900 – 925
12	925 – 950

MENT	SIZE	A-MEASUREMENT CM
00	13	950 – 975
25	14	975 – 1000
0	15	1000 - 1025
75	16	1025 - 1050
00	17	1050 - 1075
25	18	1075 – 1100
0	19	1100 - 1125
75	20	1125 – 1150
00	21	1150 – 1175
25	22	1175 – 1200
.0		











Т	0	U	R	I	N	(

	TOURING
INTENDED USE	Awning suitable for touring holidays and short breaks. Up to 12 weeks per year between March to September.
SUITABLE FRAMES	Steel / ALU / FibreTech Plus / EAF System (Easy Air Frame)



ς	F	Δ	c	\cap	N	Α

INTENDED USE	Awning suitable for long periods of continuous use between March to October.
SUITABLE FRAMES	25 mm or 28 mm Steel / EAF System



WINTER		
INTENDED USE	Made from heavy duty PVC materials suitable for winter conditions from October to March.	
SUITABLE FRAMES	Steel	



Easy Air Frame system.



FULL AWNINGS (poled)	PAGE
Daytona 240	4-5
• Garda 240, 240 De Luxe, XL270	6-7
• Octavia	8-9
· NEW Onyx 270	10-11
• Emerald 270	12-13
 President 250, XL300, XL280 De Luxe 	14-15
Royal 350 De Luxe	16-17
PORCH AWNINGS (poled)	

• Introduction	18-19
Davos / Oslo	20
Mistral / Mistral XL	21
Safari	22
Omega De Luxe	23
• Quattro 225, 275 & 380, 430	24-25

AIR AWNINGS

Introduction	26-27
Full Awnings	
Daytona Air	28-29
Octavia Air	30-31
NEW Luxor Air 280	32-33
Horizon Air De Luxe	34-35

36-37

42

43-47

Porch Awnings · Magnum Air Force All Season

· Palma

SUN CANOPIES

38
39
40
41

STARLON CARPET, FRAMES & ACCESSORIES

DAYTONA 240

The best for less

European touring quality coated polyester / Beading to attach Palma awning canopy

Technical Data:

Depth:

Daytona 240 240 cm 750 - 1125 Sizes: Colour: charcoal / grey Standard frame:

25 mm EasyGrip steel

Material Roof: European touring quality coated polyester. Material Sides: TenCate touring quality coated polyester. Frontpanels: Both front panels are fitted with a door and can be rolled down or zipped out.

Sidepanels: Both panels are fitted with a door and can be zipped out, part fly screen to one side panel.

Combined weight (canvas + standard frame):

Size 5 = 31 kg / Size 19 = 47 kg (approx.) Daytona 240





DAYTONA 240





Ventilation

Optional Extras:

• SafeLock System Kit

Part fly screen to one side panel

- Lightweight FibreTech Plus EasyGrip frame upgrade
- Annex

Front apex

- Inner tent
- Stormpoles Veranda pole
 - Starlon carpet
 - Palma awning canopy

• Roof Support poles



Annex 215 x 130 cm



FRAME UPGRADE COST	
FIBRETECH PLUS EASYGRIP FRAME 5-9	£95
FIBRETECH PLUS EASYGRIP FRAME 10-14	£138
FIBRETECH PLUS EASYGRIP FRAME 15-17	£168
FIBRETECH PLUS EASYGRIP FRAME18-19	£168

OPTIONAL EXTRAS	
ANNEX	£350
ALU FRAME UPGRADE FOR ANNEX	£37
SAFELOCK SYSTEM KIT	£29
INNERTENT	£109

DAYTONA RANGE IS NOT RECOMMENDED FOR SEASONAL SITE USE

GARDA 240, XL270 & 240DELUXE

Elegant and practical in design

Great for both seasonal sites and touring use / European TenCate materials Garda 240 De Luxe: External zipped privacy blinds fitted as standard

Technical Data:

Depth:

Garda 240 240 cm Garda 240 De Luxe 240 cm Garda XL270 270 cm 825 - 1125 Sizes: Colour: charcoal / grey Standard frame:

Garda 240 De Luxe

25 mm EasyGrip steel

Material Roof: TenCate All Season coated polyester.

Material Sides: TenCate All Season coated polyester.

Frontpanels: Both front panels are fitted with a door and

can be rolled down or zipped out.

Sidepanels: Both panels are fitted with a door and can be zipped out.

Part fly screen fitted to both side panels.

Privacy Blinds: External zipped privacy blinds fitted to De Luxe model only.

Combined weight (canvas + standard frame):

Garda 240 Size 8 = 33 kg / Size 19 = 48 kg Garda XL270 Size 8 = 34 kg / Size 19 = 50 kgGarda 240 De Luxe Size 8 = 35 kg / Size 19 = 51 kg



FROM **£1022**

Garda 240 De Luxe

OUALITY





GARDA 240, XL270 & 240DELUXE

Seasonal

Optional Extras:

- Canopy poles
- SafeLock System Kit
- 28 mm EasyGrip steel frame upgrade
- Lightweight FibreTech Plus EasyGrip frame upgrade
- Annex
- Annex De Luxe (Both annexes feature our double zip system to refit side panel)

- Inner tent
- Roof Support poles
- Stormpoles
- Veranda pole
- Starlon carpet
- Palma awning canopy



Front apex Part fly screen to both side panels

SIZE	СМ	GARDA 240	GARDA XL270	GARDA 240 DLX
8	825 – 850	£1022	£1126	£1152
9	850 - 875	£1075	£1152	£1214
10	875 – 900	£1099	£1204	£1243
11	900 - 925	£1138	£1215	£1281
12	925 - 950	£1165	£1254	£1304
13	950 - 975	£1188	£1293	£1357
14	975 – 1000	£1243	£1343	£1420
15	1000 - 1025	£1304	£1382	£1459
16	1025 - 1050	£1331	£1409	£1486
17	1050 - 1075	£1357	£1432	£1509
18	1075 – 1100	£1382	£1465	£1563
19	1100 - 1125	£1409	£1498	£1586

FRAME UPGRADE COST	
28 MM EASYGRIP STEEL FRAME 8-9	£50
28 MM EASYGRIP STEEL FRAME 10-14	£50
28 MM EASYGRIP STEEL FRAME 15-17	£67
28 MM EASYGRIP STEEL FRAME 18-19	£67
FIBRETECH PLUS EASYGRIP FRAME 8-9*	£95
FIBRETECH PLUS EASYGRIP FRAME 10-14*	£138
FIBRETECH PLUS EASYGRIP FRAME 15-17*	£168
IBRETECH PLUS EASYGRIP FRAME18-19*	£168

OPTIONAL EXTRAS		
ANNEX	£434	
ANNEX DE LUXE (WITH REAR DOOR)	£460	
ALU FRAME UPGRADE FOR ANNEX	£37	
SAFELOCK SYSTEM KIT	£29	
INNERTENT	£109	

*THE LIGHTWEIGHT FRAME OPTIONS ARE NOT SUITABLE FOR SEASONAL SITE USE

OCTAVIA

Hi-tech design for the future

Modern curved design / Designed for both sesaonal and touing use

Technical Data:

Front panels removed to create a sun canopy

Depth: 240 cm 825 - 1125 Sizes:

Colour: charcoal / grey

Standard frame: 25 mm EasyGrip steel Material Roof: TenCate All Season coated polyester. Material Sides: TenCate All Season coated polyester. Frontpanels: Both front panels are fitted with a door and can be rolled down or zipped out.

Sidepanels: Both panels are fitted with a door and can be zipped out. Part fly screen fitted to both side panels.

Combined weight (canvas + standard frame):



£1076











Seasonal

Optional Extras:

- SafeLock System Kit
- Annex

- Roof Support poles
- Stormpoles
- Veranda pole
- Starlon carpet
- Octavia sun canopy



SIZE	СМ	OCTAVIA	CANOPY STEEL	CANOPY ALU
8	825 - 850	£1076	£371	£420
9	850 - 875	£1126	£378	£427
10	875 - 900	£1177	£394	£447
11	900 - 925	£1215	£401	£454
12	925 - 950	£1254	£411	£464
13	950 - 975	£1320	£429	£481
14	975 – 1000	£1370	£434	£486
15	1000 - 1025	£1409	£443	£495
16	1025 - 1050	£1432	£456	£509
17	1050 - 1075	£1470	£462	£515
18	1075 – 1100	£1498	£471	£524
19	1100 - 1125	£1525	£477	£530

OPTIONAL EXTRAS	
ANNEX	£434
ANNEX DE LUXE (WITH REAR DOOR)	£460
SAFELOCK SYSTEM KIT	£29
INNERTENT	£109
SIDE PANEL FOR OCTAVIA SUN CANOPY	£105

*THE LIGHTWEIGHT FRAME OPTIONS ARE NOT SUITABLE FOR SEASONAL SITE USE



ONYX270

NEW ELEGANT AND SLEEK MODERN CURVED DESIGN


The Onyx 270 is the new addition to our 'Gem' collection. Its curved lines are wonderfully complimented by the sleek and elegant design.

Keeping in line with our passion, the 270cm depth with the extra deep sun canopy enhances space and creates an extra dimension to the joy of camping.

This fantastic new awning incorporates our unique detachable mud wall system for easy maintenance.

Introducing the latest technologies, this truly amazing new addition caters to the differing needs and demands of today's and tomorrow's campers.

£1707



- DETACHABLE MUD WALLS
 - EXTRA 270CM DEPTH •



FW NEW





Technical Data:

Depth: 270 cm + 50 cm canopy

Sizes: 850 - 1050
Colour: charcoal / grey

Frame: 28 mm EasyGrip steel

Combined weight (canvas + frame):

Onyx 270 Size 9 = 56 kg / Size 16 = 74 kg

Onyx 270 sun canopy 20 kg (approx.)

Full fly screen to both side panels 2 x triangular fly screens fitted to the front of the awning

Material Roof: TenCate All Season coated polyester, printed pattern design on the inside.

Material Sides: TenCate All Season heavy quality coated polyester.

Frontpanels: Both front panels are fitted with a door and can be rolled down or zipped out.

Sidepanels: Both panels are fitted with a door and can be zipped out. Full fly screen fitted to both side panels.

Optional Extras:

- SafeLock System Kit
- Annex De Luxe XL
- Inner tent XL
- Roof Support poles

- Stormpoles
- Veranda pole
- Starlon carpet
- Onyx sun canopy (depth 200 cm)
- Onyx sun canopy side panel set

(Annex De Luxe XL features our double zip system to refit side panel)





OPTIONAL EXTRAS	PRICE
SUN CANOPY SIDEPANEL SET	£218
ANNEX DE LUXE XL	£560
SAFELOCK SYSTEM KIT	£29
INNER TENT XL	£118

*THE LIGHTWEIGHT FRAME OPTIONS ARE NOT SUITABLE FOR SEASONAL SITE USE

Onyx 27	70 with veranda effect	

EMERALD 270

Cut to perfection!

Very latest modern and unique design / Detachable mud wall / Extra 270cm depth

Technical Data:

create a sun canopy

Depth: 270 cm **Sizes:** 825 - 1200

Colour: charcoal / grey

Standard frame: 28 mm EasyGrip steel

Canopy poles supplied as standard on all sizes

Material Roof: TenCate All Season coated polyester, printed pattern design on the inside.

Material Sides: TenCate All Season heavy quality coated polyester.

Frontpanels: Both front panels are fitted with a door and

can be rolled down or zipped out.

Sidepanels: Both panels are fitted with a door and can be zipped out.

Full fly screen fitted to both side panels.

Combined weight (canvas + standard frame): Emerald 270 Size 8 = 44 kg / Size 22 = 68 kg





Front apex Full fly screen to both side panels













EMERALD 270

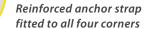
Seasonal



Optional Extras:

- SafeLock System Kit
- Lightweight FibreTech Plus EasyGrip frame
- Annex De Luxe XL
- Inner tent XL (Annex De Luxe XL features our double zip system to refit side panel)
- Roof Support poles
- Stormpoles
- Veranda pole
- Starlon carpet
- Palma awning canopy





SIZE	СМ	EMERALD 270
8	825 – 850	£1499
9	850 - 875	£1560
10	875 – 900	£1609
11	900 – 925	£1658
12	925 – 950	£1695
13	950 – 975	£1719
14	975 – 1000	£1768
15	1000 - 1025	£1853
16	1025 - 1050	£1902
17	1050 – 1075	£1939
18	1075 – 1100	£1975
19	1100 - 1125	£2012
20	1125 - 1150	£2048
21	1150 - 1175	£2073
22	1175 - 1200	£2195

FRAME UPGRADE COST	
FIBRETECH PLUS EASYGRIP FRAME 5-9*	£95
FIBRETECH PLUS EASYGRIP FRAME 10-14*	£95
FIBRETECH PLUS EASYGRIP FRAME 15-17*	£109
FIBRETECH PLUS EASYGRIP FRAME18-19*	£109
FIBRETECH PLUS EASYGRIP FRAME 20-22*	£109

OPTIONAL EXTRAS	
ANNEX DE LUXE XL	£548
ALU FRAME UPGRADE FOR ANNEX	£37
SAFELOCK SYSTEM KIT	£29
INNER TENT XL	£118

*THE LIGHTWEIGHT FRAME OPTIONS ARE NOT SUITABLE FOR SEASONAL SITE USE

	8	
	9	
	10	
	11	
	12	
	13	
	14	1
	15	1
	16	1
	17	1
NATION AND DESCRIPTION OF THE PARTY OF THE P	18	1
Y Y	19	1
	20	1
	21	1
	22	1
Emerald 270 with veranda effect		

PRESIDENT 250, XL300 & XL280DELUXE

Perfection is reflected in the detail

Ultimate European quality awning for seasonal sites or touring use / Printed pattern on inside of roof / Latest DormaTex TenCate materials / External zipped privacy blinds fitted as standard on XL280 De Luxe only

Technical Data:

Depth:

President 250 250 cm President XL 280 DLX 280 cm President XL 300 300 cm Sizes: 775 - 1200 Colour: charcoal / grey Standard frame: 28 mm EasyGrip steel

Privacy Blinds: External zipped privacy blinds fitted to De Luxe

Material Roof: TenCate All Season coated polyester, printed pattern design on the inside.

Material Sides: DormaTex TenCate All Season coated polyester.

Frontpanels: Both front panels are fitted with a door and can be rolled


down or zipped out.

Sidepanels: Both panels are fitted with a door and can be rolled down

or zipped out. Part fly screen fitted to both side panels.

Combined weight (canvas + standard frame):

President 250 Size 6 = 38 kg / Size 22 = 60 kg (approx.)









PRESIDENT 250, XL300 & XL280DELUXE

Seasonal



pattern roof

Optional Extras:

- SafeLock System Kit
- Lightweight FibreTech Plus EasyGrip frame
- Annex
- Annex De Luxe (Both annexes feature our double zip system to refit side panel)

- Inner tent
- Roof Support poles
- Stormpoles
- Veranda pole
- Starlon carpet
- Palma awning canopy

Annex De Luxe 215 x 130 cm



SIZE	СМ	PRESIDENT 250	PRESIDENT XL300	PRESIDENT XL280 DLX
6	775 – 800	£1302	£1416	£1468
7	800 - 825	£1340	£1455	£1519
8	825 – 850	£1379	£1493	£1570
9	850 - 875	£1404	£1545	£1647
10	875 – 900	£1481	£1609	£1724
11	900 - 925	£1507	£1660	£1775
12	925 – 950	£1532	£1698	£1801
13	950 – 975	£1584	£1749	£1852
14	975 – 1000	£1671	£1814	£1917
15	1000 - 1025	£1723	£1864	£2004
16	1025 - 1050	£1762	£1902	£2044
17	1050 - 1075	£1787	£1941	£2095
18	1075 – 1100	£1810	£1992	£2131
19	1100 - 1125	£1865	£2015	£2181
20	1125 - 1150	£1889	£2054	£2220
21	1150 - 1175	£1926	£2092	£2259
22	1175 - 1200	£1065	£2121	£2207

FRAME UPGRADE COST	
FIBRETECH PLUS EASYGRIP FRAME 6-9*	£95
FIBRETECH PLUS EASYGRIP FRAME 10-14*	£95
FIBRETECH PLUS EASYGRIP FRAME 15-17*	£109
FIBRETECH PLUS EASYGRIP FRAME18-19*	£109
FIBRETECH PLUS EASYGRIP FRAME 20-22*	£109

OPTIONAL EXTRAS	
ANNEX	£473
ANNEX DE LUXE (WITH REAR DOOR)	£512
ALU FRAME UPGRADE FOR ANNEX*	£37
SAFELOCK SYSTEM KIT	£29
INNERTENT	£109

*THE LIGHTWEIGHT FRAME OPTIONS ARE NOT SUITABLE FOR SEASONAL SITE USE

ROYAL 350DELUXE

The ultimate awning for the seasonal camper

The Regal awning of our entire collection, this model combines high quality and space with versatility

Technical Data:

 Depth:
 350 cm

 Sizes:
 825 - 1200

 Colour:
 charcoal /grey

Standard frame: 28 mm EasyGrip steel

Privacy Blinds: External zipped privacy blinds fitted to all windows.

Front door panel can be positioned left or right hand side. Canopy poles supplied as standard on all sizes. *Material Roof:* TenCate All Season coated polyester, printed pattern design on the inside.

Material Sides: DormaTex, TenCate All Season coated polyester Frontpanels: Both panels can be rolled down or zipped out. They can also be positioned forward to create an extra deep 350 cm deep awning or stepped back, to create a 240 cm deep awning with an extra large canopy.

Sidepanels: Both panels are fitted with a door and can be rolled down or zipped out.

Combined weight (canvas + standard frame):

Royal 350 De Luxe Size 8 = 59 kg / Size 22 = 85 kg (approx.)

Front apex
Part fly screen to both side panels




FROM









ROYAL 350DELUXE

Seasonal





OormaTex Walls

Optional Extras:

- 2 x SafeLock System Kit
- Partition wall to be used between the two front panels
- Annex
- Annex De Luxe
- Inner tent

(Both annexes feature our double zip system to refit side panel)

Partition wall (optional) used at right angles to front panels to create the layout as shown in the image

- Roof Support poles
- Stormpoles
- Veranda pole
- Starlon carpet
- Palma awning canopy
- Extra front panel for a portal solution





	Royal 350 De Luxe

SIZE	СМ	ROYAL 350 DLX	EXTRA FRONT PANEL
8	825 – 850	£2019	£285
9	850 - 875	£2096	£292
10	875 – 900	£2198	£298
11	900 - 925	£2250	£309
12	925 – 950	£2314	£317
13	950 - 975	£2418	£325
14	975 – 1000	£2469	£334
15	1000 - 1025	£2546	£346
16	1025 - 1050	£2597	£357
17	1050 - 1075	£2649	£367
18	1075 – 1100	£2713	£377
19	1100 - 1125	£2776	£390
20	1125 - 1150	£2827	£406
21	1150 - 1175	£2879	£421
22	1175 - 1200	£2918	£439

OPTIONAL EXTRAS	
ANNEX	£473
ANNEX DE LUXE (WITH REAR DOOR)	£512
SAFE LOCK SYSTEM (REQUIRES 2 SETS)	£29
INNERTENT	£109
PARTITION WALL	£203



DOREMA PORCH AWNINGS

When producing our porch awnings, we incorporate the same quality materials that can be found on our collection of full awnings. The demands of today's and tomorrow's campers are at the forefront of our innovation and design process, while maintaining our passion to enhance space and create an extra dimension to the joy of camping.

'Which porch awning will fit my caravan?'

This is a common question that we are regularly asked. Our porch awnings are designed to fit along the straight horizontal section of the awning rail on your caravan (measurement A). The measurement from the ground to the awning rail, at the top of your caravan, should be 235cm to 250cm (measurement B).



We provide the floor size measurement and the roof width measurement for all of our porch awnings. These measurements will determine whether the sides of the porch awning are sloping or 90 degrees vertical. There are other factors which you may want to consider, for example, the location of vents, lockers, windows, etc.

With this information you will be able to make the right choice on the porch awning that best suits your requirements.

DAVOS & OSLO

Winter porch awning

Heavy Duty PVC materials /

Use of internal or external pegging points allow the mudwalls to be positioned inside or outside

Technical Data:

Height: To fit caravans from 235-250 cm

Floor sizes: Roof Width including canopy:

Size 1: 200 x 200 cm 200 cm + 2 x 20 cm Size 2: 250 x 200 cm 250 cm + 2 x 20 cm Size 3: 300 x 200 cm 300 cm + 2 x 20 cm Size 4: 350 x 200 cm 350 cm + 2 x 20 cm

Standard frame:

Davos 25 mm steel

Oslo 25 mm steel freestanding

Colour:

Davos blue / grey
Oslo charcoal / grey

Roof and wall material: PVC coated polyester.

Frontpanel:

Davos Can be rolled up.

Oslo Can be rolled down or zipped out.

Sidepanel: Both panels are fitted with a door and sewn in rear cushion pads

OSLO

Combined weight (canvas + standard frame):

Davos Size 1 = 28 kg / Size 3 = 31 kg (approx.)
Oslo Size 1 = 32 kg / Size 4 = 41 kg (approx.)

£512 oslo from £639

EUROPE

OUALITY

Optional Extras: Davos

- Rail stopper
- Rear leg set
- EasyGrip Upgrade



- SafeLock System Kit
- Rail stopper
- Veranda pole
- EasyGrip Upgrade







DAVOS ONLY



D	4 I	/ (S	

	SIZE	DAVOS	OSLO
1	200 X 200 cm	£512	£639
2	250 X 200 cm	£550	£704
3	300 X 200 cm	£597	£742
4	350 X 200 cm	-	£787

OPTIONAL EXT	RAS	
REAR LEG SET (DAVOS ONLY)	£49	-
SAFE LOCK SYSTEM KIT (OSLO ONLY)	-	£29
EASYGRIP UPGRADE	£30	£30



SICEN

%TENCATE OUALITY

MISTRAL & MISTRAL XL

The perfect porch for touring holidays

Internal roll up privacy blinds / Simple to erect



Technical Data:

Height: To fit caravans from 235 - 250 cm

Roof Width: Floor sizes: Mistral: 300 x 240 cm 250 cm Mistral XL: 360 x 240 cm 310 cm

Frame:

Mistral XL

25 mm EasyGrip steel Mistral 28 mm EasyGrip steel Mistral XL

Combined weight (canvas + standard frame):

Mistral 16,5 kg Mistral XL 21 kg

Colour:

charcoal / grey Mistral charcoal / grey Mistral XL

Roof and wall material: TenCate touring quality coated polyester.

Frontpanel: Zip out panel.

Sidepanels: Fitted doors both on the left and right-hand side, with part fly screen and sewn in rear cushion pads.







Mistral / Mistral XL frame diagram

PRODUCT	СМ	PRICE
MISTRAL	300 x 240 cm	£678
MISTRAL XL	360 x 240 cm	£767

SAFARI

An introduction to quality seasonal porch awnings

Increase space by fitting an additional annex

Technical Data:

Height: To fit caravans from 235 - 250 cm

Roof Width: Floor sizes: 320 x 240 cm 280 cm

25 mm EasyGrip steel Frame Options:

Lightweight Fibertech Plus

charcoal / grey Colour:

Roof and wall material: TenCate All Season coated polyester.

Frontpanel: Can be rolled down or zipped out.

Sidepanels: Both panels are fitted with a door and can be zipped out to attach a Safari annex. Sewn in rear cushion pads

on either side.

Combined weight (canvas + frame):

FibreTech Plus

Jentilation 29 kg 25 kg

Optional Extras:

- SafeLock System Kit
- Rail stopper
- Safari Annex
- Inner tent
- Veranda pole

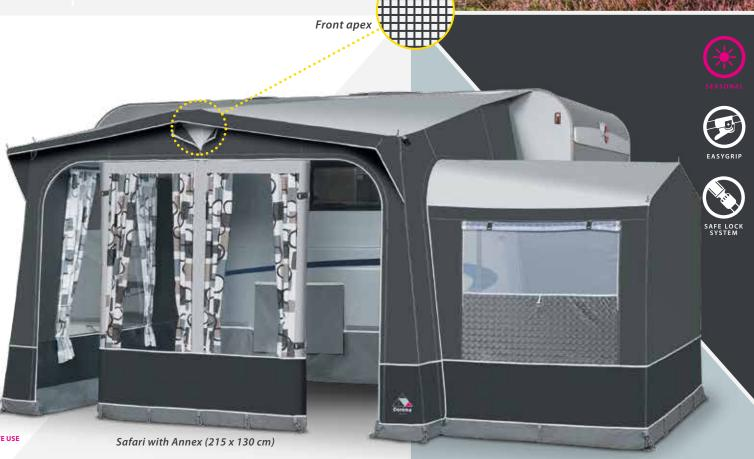


Safari frame diagram

PRODUCT	СМ	SAFARI
SAFARI WITH EASYGRIP STEEL FRAME	320 X 240	£833
SAFARI WITH FIBRETECH PLUS FRAME*	320 X 240	£966

OPTIONAL EXTRAS	
SAFARI ANNEX	£383
ALU FRAME UPGRADE FOR SAFARI ANNEX	£37
SAFELOCK SYSTEM KIT	£29
INNERTENT	£109

*THE LIGHTWEIGHT FRAME OPTIONS ARE NOT SUITABLE FOR SEASONAL SITE USE



FROM **£833**

OUALITY





Front apex

Part fly screen to one side panel

OMEGA DELUXE

All Season European TenCate Quality porch awning

External zipped privacy blinds fitted as standard / Use of internal or external pegging points allow the mudwalls to be positioned inside or outside

FROM

Technical Data:

Height: To fit caravans from 235 - 250 cm

Roof Width: Floor sizes: 340 x 240 cm 300 cm

Frame Options: 25 mm EasyGrip steel

Lightweight Fibertech Plus

charcoal / grey Colour:

Omega De Luxe annex features our double zip system to refit side panel

Roof and wall material: TenCate All Season coated polyester.

Frontpanel: Can be rolled down or zipped out.

Sidepanels: Both panels are fitted with a door and can be zipped out to attach an Omega annex. Part fly screen fitted to one side panel. Sewn in rear cushion pads to each side.

Combined weight (canvas + frame):

30 kg FiberTech Plus 26 kg

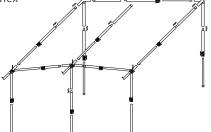






Optional Extras:

- · SafeLock System Kit
- Rail stopper
- Omega De Luxe Annex
- Inner tent
- Veranda pole



Omega De Luxe frame diagram

PRODUCT	СМ	OMEGA DE LUXE
OMEGA DE LUXE WITH EASYGRIP STEEL FRAME	340 X 240	£1022
OMEGA DE LUXE WITH FIBRETECH PLUS FRAME*	340 X 240	£1155

OPTIONAL EXTRAS	
OMEGA DE LUXE ANNEX	£407
INNERTENT	£89
SAFELOCK SYSTEM KIT	£29
ALU FRAME UPGRADE FOR OMEGA DE LUXE ANNEX	£43

^{*}THE LIGHTWEIGHT FRAME OPTIONS ARE NOT SUITABLE FOR SEASONAL SITE USE

					-
mega D	e Luxe	with	Annex	(215 x)	130 cm)

QUATTRO 225 & 275

All Season European TenCate Quality porch awnings

Dual gradient roof /

Use of internal or external pegging points allow the mudwalls to be positioned inside or outside

Technical Data:

Height: To fit caravans from 235 - 250 cm

Floor sizes: Roof Width: 225: 225 × 200 cm 195 cm

275: 275 × 200 cm 245 cm

Colour: charcoal / grey

Frame options:

225 & 275: 25 mm EasyGrip steel

ALU EasyGrip

Roof and wall material: TenCate All Season coated polyester.

Frontpanel: One front panel, can be rolled down or zipped out.

Sidepanels: Both panels are fitted with a door, part fly screen and sewn in

rear cushion pads.

Combined weight (canvas + frame):

Quattro 225 with steel frame = 27 kg (approx.)

Quattro 225 with ALU frame = 20 kg (approx.)

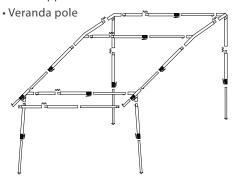
Quattro 275 with steel frame = 30 kg (approx.)

Quattro 275 with ALU frame = 22 kg (approx.)

FROM **£612**

225 & 275 Optional Extras:

- SafeLock System Kit
- Rail stopper



Quattro 225 & 275 frame diagram

PRODUCT	QUATTRO 225 & 275
QUATTRO 225 WITH EASYGRIP STEEL FRAME	£612
QUATTRO 225 WITH EASYGRIP ALU FRAME*	£662

OPTIONAL EXTRAS	
QUATTRO 275 WITH EASYGRIP STEEL FRAME	£678
QUATTRO 275 WITH EASYGRIP ALU FRAME*	£728
SAFELOCK SYSTEM KIT	£29





№ TE



FROM

£1022

Part fly screen to both side panels

Under canopy

QUATTRO 380 & 430

The ultimate stability for quality porch awnings

Dual gradient roof / Use of internal or external pegging points allow the mudwalls to be positioned inside or outside

Technical Data:

Height: To fit caravans from 235 - 250 cm

Floor sizes: Roof Width: 380: width 380 × depth 240 cm 340 cm 430: width 430 × depth 240 cm 390 cm

Colour: charcoal / grey

Frame options:

380 & 430: 25 mm EasyGrip steel

28 mm EasyGrip steel

Roof and wall material: TenCate All Season coated polyester.

Frontpanel: Can be rolled down or zipped out. 380 & 430 Two front panels with central zip.

Sidepanels: Both panels are fitted with a door, part fly screen and sewn in rear cushion pads.

Combined weight (canvas + frame):

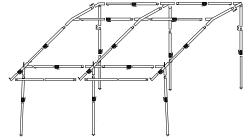
Quattro 380 with steel frame = 36 kg (approx.)

Quattro 430 with steel frame = 39 kg (approx.)

380 & 430 Optional Extras:

SafeLock System Kit

- Roof lining for Quattro 380 or 430
- Veranda pole

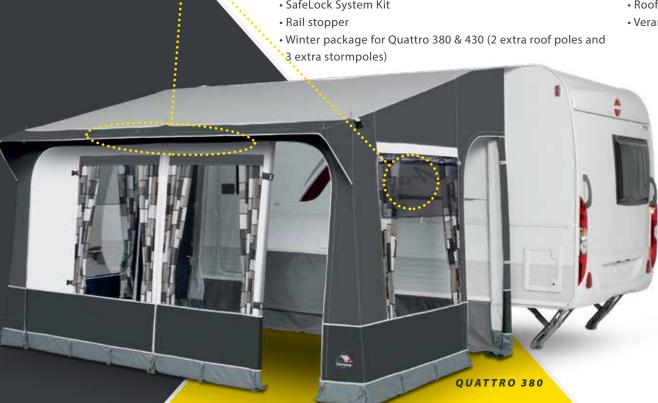


Quattro380 & 430 frame diagram

PRODUCT	QUATTRO 380 & 430
QUATTRO 380 WITH 25 mm EASYGRIP STEEL FRAME	£1022
QUATTRO 380 WITH 28 mm EASYGRIP STEEL FRAME	£1093

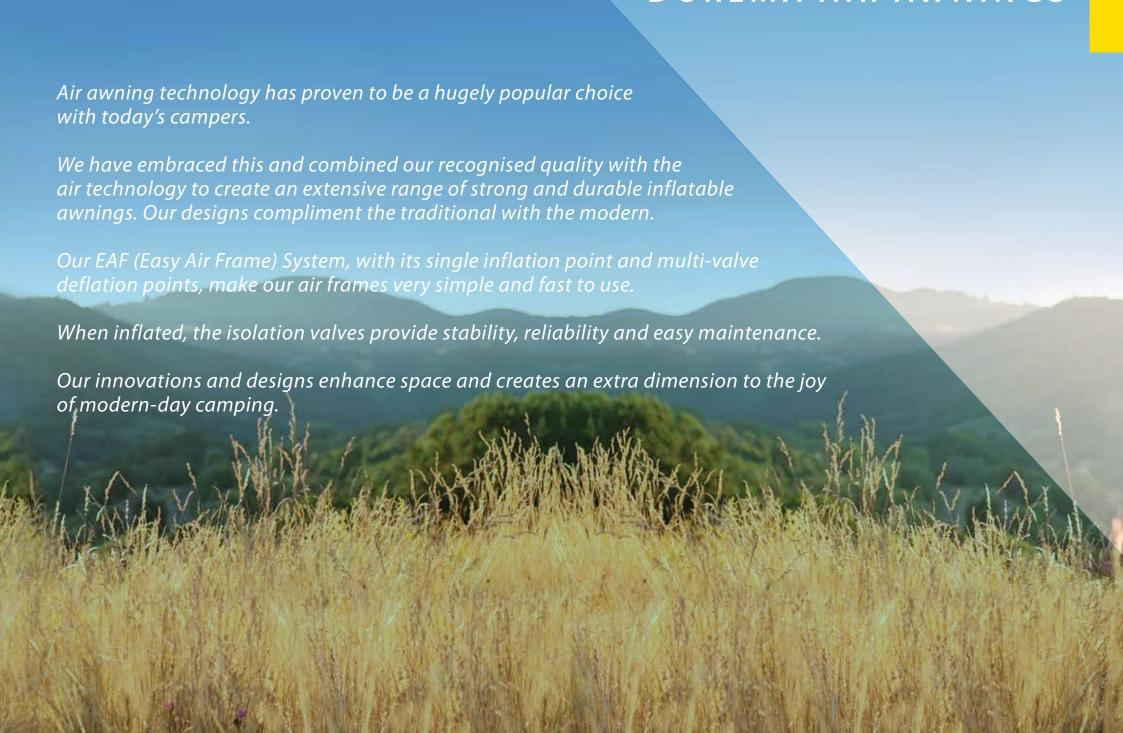
QUATTRO 430 WITH 25 mm EASYGRIP STEEL FRAME	£1099
QUATTRO 430 WITH 28 mm EASYGRIP STEEL FRAME	£1170

380 & 430 OPTIONAL EXTRAS	
WINTER PACKAGE 25 mm EASYGRIP STEEL	£113
WINTER PACKAGE 28 mm EASYGRIP STEEL	£129
ROOF LINING QUATTRO 380	£89
ROOF LINING QUATTRO 430	£96
SAFELOCK SYSTEM KIT	£29





DOREMA AIR AWNINGS



DAYTONA AIR

Double your living space with ease

The pioneer of traditional shaped full air awnings / Easy Air Frame System (EAF) / Single Inflation Point / Isolation Valves

Technical Data:

Depth: 240 cm 775 - 1125 Sizes:

charcoal / grey Colour:

Easy Air Frame System (EAF) Frame:

Recommended air pressure 8-10 psi

Lightweight canopy poles supplied as standard on all sizes.


Material Sides: TenCate touring quality coated polyester. Frontpanels: Both front panels are fitted with a door and can be rolled down or zipped out. Sidepanels: Both panels are fitted with a door, part

Total weight:

Size 6 = 31 kg / Size 19 = 46 kg (approx.)

Material Roof: European touring quality coated polyester. fly screen and can be zipped out to attach a Daytona Air annex. Jentilation **FROM**

£1281






OUALITY







Touring



Optional Extras:

- Triple SafeLock System Kit
- Rechargeable Cordless Electric Pump

210 x 140 cm

- Daytona Air annex
- Inner tent
- Starlon carpet
- Palma awning canopy



EAF - Easy Air Frame System

- External single inflation point
 - External multi-valve for rapid deflation
 - · Isolation valves
- Connecting tubes fitted with a reinforced coil
 - Reinforced twin walled inner tube jacket
 - Seamless tubular TPU inner tube with high frequency weld to each end
 - EAF system supplied with a high volume hand pump

Rechargeable Cordless Electric Pump



SIZE	СМ	DAYTONA AIR
6	775 – 800	£1281
7	800 - 825	£1357
8	825 - 850	£1409
9	850 - 875	£1536
10	875 – 900	£1664
11	900 – 925	£1741
12	925 - 950	£1830
13	950 - 975	£1919
14	975 – 1000	£1996
15	1000 - 1025	£2112
16	1025 - 1050	£2190
17	1050 - 1075	£2253
18	1075 – 1100	£2344
19	1100 – 1125	£2433

OPTIONAL EXTRAS	
DAYTONA AIR ANNEX	£512
INNER TENT	£109
TRIPLE SAFELOCK SYSTEM KIT	£35
RECHARCHEABLE CORDLESS ELECTRIC PUMP	£244

Daytona air range is not recommended for Seasonal Site use.

OCTAVIA AIR

Contemporary design Full Air Awning

Ideal for both touring and seasonal pitches / Twin mudwall

Technical Data:

Depth: 240 cm **Sizes:** 850 - 1125

Octavia Air main frame system
(additional roof support and storm tubes are supplied as standard on sizes 10-19)

Colour: charcoal / grey

Frame: Easy Air Frame System (EAF)

Recommended air pressure 8-10 psi

Material Roof: TenCate All Season coated polyester.

Material Sides: TenCate All Season coated polyester.

Frontpanels: Both front panels are fitted with a door and can be rolled down or zipped out.

Sidepanels: Both panels are fitted with a door, part fly screen and can be zipped out to attach a

Total weight:

Octavia Air annex.

Size 9 = 37 kg / Size 19 = 51 kg (approx.)



FROM

£1840







Optional Extras:

- Triple SafeLock System Kit
- Rechargeable Cordless Electric Pump
- Octavia Air annex
- Inner tent
- Starlon carpet
- Octavia sun canopy



SIZE	СМ	OCTAVIA AIR
9	850 - 875	£1840
10	875 – 900	£2028
11	900 – 925	£2105
12	925 – 950	£2195
13	950 - 975	£2283
14	975 – 1000	£2359
15	1000 - 1025	£2535
16	1025 - 1050	£2613
17	1050 - 1075	£2674
18	1075 – 1100	£2766
19	1100 - 1125	£2855

OPTIONAL EXTRAS	
OCTAVIA AIR ANNEX	£583
INNER TENT	£109
TRIPLE SAFELOCK SYSTEM KIT	£35
RECHARCHEABLE CORDLESS ELECTRIC PUMP	£244

Octavia Air with Annex 210 x 140 cm and veranda effect

Front and side panels removed to create a sun canopy

LUXORAIR280

LATEST UNIQUE MODERN DESIGN FULL AIR AWNING 280CM DEEP

The Luxor Air 280 is an exciting new addition to our superb collection of full air awnings. Specially developed, this luxurious design is enhanced by the generous space that the 280cm depth provides.

Incorporating our Easy Air Frame system, the Luxor Air 280 is rapidly inflated from a single external inflation point. Each air tube section can then be isolated for easy maintenance and to preserve the air pressure within each individual section of the main air frame.

The unique shape allows maximum light to enter the awning adding an extra dimension to your comfort and to the joy of seasonal camping.



FROM

LUXOR AIR 280

Seasonal



Dual apex

Full fly screen to both sides panels



Technical Data:

 Depth:
 280 cm

 Sizes:
 850 - 1125

 Colour:
 charcoal / grey

Frame: Easy Air Frame System (EAF)

Recommended air pressure 8-10 psi

Lightweight canopy poles supplied as standard on all sizes..

Material Roof: TenCate All Season coated polyester, printed pattern design on the inside.

Material Sides: DormaTex TenCate All Season coated polyester.

Frontpanels: Both front panels are fitted with a door and

can be rolled down or zipped out.

Sidepanels: Both panels are fitted with a full fly screen and can be zipped out to attach a Luxor Air 280 annex. A window / door panel to both front corners.

Total weight:

Size 9 = 45 kg / Size 19 = 60 kg (approx.)

Optional Extras:

- 2 x Triple SafeLock System Kit
- Rechargeable Cordless Electric Pump



SIZE	СМ	AIR 280
9	850 - 875	£2217
10	875 – 900	£2372
11	900 - 925	£2446
12	925 - 950	£2547
13	950 - 975	£2645
14	975 – 1000	£2744
15	1000 - 1025	£2919
16	1025 - 1050	£3018
17	1050 - 1075	£3096
18	1075 - 1100	£3171
19	1100 - 1125	£3249

OPTIONAL EXTRAS			
LUXOR AIR ANNEX	£682		
INNER TENT	£109		
TRIPLE SAFELOCK SYSTEM KIT	£35		
RECHARCHEABLE CORDLESS ELECTRIC PUMP	£244		

HORIZON AIR DELUXE

New for 2021! The ultimate seasonal full air awning, now with fitted zipped privacy blinds

Easy Air Frame System / Interchangeable front panels with zipped arched door way / Fitted with twin mud walls

Technical Data:

 Depth:
 240 cm

 Sizes:
 775 - 1200

 Colour:
 charcoal / grey

Frame: Easy Air Frame System (EAF)

Recommended air pressure 8-10 psi

Privacy Blinds: External zipped privacy blinds fitted to

all windows.

Lightweight canopy poles supplied as standard on all sizes.

Material Roof: TenCate All Season coated polyester, printed pattern design on the inside.

Material Sides: DormaTex TenCate All Season coated polyester.

Frontpanels: These panels can be rolled down or zipped out. Both panels are interchangeable, allowing the fitted zipped arched doorway

to have two optional layouts.

Sidepanels: Both panels are fitted with a door, full fly screen and can

be zipped out to attach a Horizon Air Annex.

Total weight:

Size 6 = 37 kg / Size 22 = 65 kg (approx.)





STAR QUALITY STAR QUALITY

HORIZON AIR DELUXE

Seasonal



- Triple SafeLock System Kit
- Rechargeable Cordless Electric Pump
- Horizon Air annex
- Inner tent
- Veranda pole
- Starlon carpet
- Palma awining canopy





SIZE	СМ	HORIZON DLX
6	775 – 800	£2195
7	800 - 825	£2273
8	825 - 850	£2349
9	850 - 875	£2425
10	875 – 900	£2580
11	900 – 925	£2655
12	925 – 950	£2756
13	950 – 975	£2855
14	975 – 1000	£2952
15	1000 - 1025	£3128
16	1025 - 1050	£3227
17	1050 - 1075	£3305
18	1075 - 1100	£3379
19	1100 - 1125	£3457
20	1125 - 1150	£3534
21	1150 - 1175	£3611
22	1175 - 1200	£3677

OPTIONAL EXTRAS	
HORIZON AIR ANNEX	£708
INNER TENT	£109
TRIPLE SAFELOCK SYSTEM KIT	£35
RECHARCHEABLE CORDLESS ELECTRIC PUMP	£244

Horizon Air De Luxe with Annex 210 x 140 cm

MAGNUM AIRFORCE ALLSEASON

The latest generation of versatile porch awnings

External single inflation point / Flexible layout combinations to suit your desired living space / Free standing left and right AddExes

Technical Data:

Height: To fit caravans from 235 - 250 cm

390 cm

Floor sizes: Roof Width: 260: 260 x 280 cm 260 cm

AddEx: 270 x 280 cm n/a

390: 390 x 280 cm

Colour: charcoal / grey

Frame: Easy Air Frame System (EAF)

Recommended air pressure 8-10 psi

Privacy Blinds: Internal zipped privacy blinds fitted to

all windows.

Rear upright poles and sewn in rear cushion pads supplied

as standard.

Material Roof: TenCate All Season coated polyester, printed pattern

design on the inside.

Material Sides: DormaTex TenCate All Season coated polyester.

Frontpanels: All panels can be rolled down or zipped out.

Sidepanels: Both panels are fitted with a door and can be rolled back to

FROM

Pattern rook

open up the side.

Total weight:

 260
 27 kg (approx.)

 390
 37 kg (approx.)

 AddEx
 13 kg (approx.)





MAGNUM AIRFORCE ALLSEASON

Seasonal




- Rail stopper
- Left / Right AddEx
- Inner tent
- Roof lining
- Veranda Air tube
- Rechargeable Cordless Electric Pump
- Sun canopy

AddEx rear panel has a window with fitted internal zipped privacy blind

Bottom of AddEx rear panel can be unzipped for easy access to storage lockers on caravan.



Magnum Air Force 260 All Season with Sun Canopy and Left AddEx with panels zipped out



Magnum AirForce 390 All Season

AddExes are fully sealed to the side of the porch awning by an all round covered zip. Please note that the AddExes do not fit into the caravan awning rail.

PRODUCT	СМ	MAGNUM AF AS
MAGNUM AIR FORCE 260 AS	260 X 280	£1343
MAGNUM AIR FORCE 390 AS	390 X 280	£1601

OPTIONAL EXTRAS	
ADDEX LEFT OR RIGHT	£799
ADDEX INNER TENT LEFT / RIGHT	£72
ROOF LINING ADDEX LEFT/RIGHT	£33
260 SUN CANOPY	£115
390 SUN CANOPY	£150
260/390 INNER TENT	£73
260 ROOF LINING	£37
390 ROOF LINING	£56
RECHARCHEABLE CORDLESS ELECTRIC PUMP	£244







UNI, MONACO & NICE SUNCANOPIES

A simple collections of sunshades

Manufactured with lightweight European materials / Optional Frame Upgrade

FROM £120

Technical Data:

CANOPY UNI

Roof Sizes:

Size: 1: Width 240 x Depth 220 cm Size: 2: Width 300 x Depth 220 cm

Colour: grey

Material: Coated polyester

Combined weight (canvas + frame):

Steel = 5 kgALU = 4 kg

CANOPY MONACO

Depth: 220 cm

Sizes: 660 - 1020 cm

Colour: grey

Material: Coated polyester

Combined weight (canvas + frame):

Steel Frame Size 2 = 12 kg / Size 10 = 14 kg

ALU Frame Size 2 = 10 kg / Size 10 = 12 kg

CANOPY NICE

Depth: 220 cm

Sizes: 660 - 1020 cm

Colour: grey

Material: Coated polyester

Combined weight (canvas + frame):

Steel Frame Size 2 = 13 kg / Size 10 = 15 kgALU Frame Size 2 = 11 kg / Size 10 = 13 kg



Optional extra:

- EasyGrip Upgrade
- EasyGrip Alloy Upgrade


Optional extra:

- EasyGrip Upgrade
- EasyGrip Alloy Upgrade

Optional extra:

- EasyGrip Upgrade
- EasyGrip Alloy Upgrade





SIZE	SIZE	UNI
1	240 X 220 cm	£120
2	300 X 220 cm	£137
EASY	GRIP UPGRADE	£12
EASY	GRIP ALLOY UPGRADE	£23

SIZE	A-MEASUREMENT	MONACO
2	660 -700	£159
3	700 -740	£166
4	740 -780	£178
5	780 - 820	£193
6	820 - 860	£205
7	860 - 900	£216
8	900 - 940	£229
9	940 - 980	£244
10	980 - 1020	£255
EASY	GRIP UPGRADE	£12
EASY	GRIP ALLOY UPGRADE	£23

SIZE	A-MEASUREMENT	NICE
2	660 -700	£198
3	700 -740	£206
4	740 -780	£216
5	780 - 820	£228
6	820 - 860	£239
7	860 - 900	£254
8	900 - 940	£265
9	940 - 980	£278
10	980 - 1020	£290
EASYGRIP UPGRADE £12		
EASY	GRIP ALLOY UPGRADE	£23

PANORAMA SUNCANOPY

The choice is yours

Arched zip out side panels with 5 colour choices / 240 cm depth / Two frame options / Fitted with SafeLock System

Steel Frame

Technical Data:

Depth: 240 cm

Sizes: 770 - 1025 cm

Colour: 5 colour options (see images below)

Frame Options: 22 mm Steel

25 mm ALU

Material Roof & Sides: TenCate lightweight coated polyester.

Size 4 = 19 kg / Size 15 = 24 kg

Combined weight (canvas + frame):

ALU Frame Size 4 = 16 kg / Size 15 = 21 kg

Optional Extras:

SafeLock System Kit

• EasyGrip upgrade



Blue / grey



Green / grey



Red / grey



Yellow / grey

STENG

OUALITY



OPTIONAL EXTRAS	
SAFELOCK SYSTEM KIT	£29
EASYGRIP UPGRADE	£32

Sun canopies are for sunshade use only and should not be used overnight or left unatttended.







FROM





MONDIAL SUNCANOPY

Curved and shaped in all the right places

Zip Out Side panels / Optional Sun Wings / 240cm depth / Fitted with SafeLock System

Technical Data:

Depth: 240 cm

Sizes: 850 - 1050 cm
Colour: charcoal / grey

Standard Frame: 28 mm EasyGrip steel

Material Roof & Sides: TenCate All Season coated polyester

Sidepanels: Both panels can be zipped out

Combined weight (canvas + frame):

Steel Frame Size 9 = 24 kg / Size 16 = 39 kgALU Frame Size 9 = 17 kg / Size 16 = 26 kg

Sun Wings 2 kg each



SafeLock System Kit

Sun Wings







SIZE	СМ	EASYGRIP STEEL
9	850 - 875	£764
10	875 – 900	£783
11	900 - 925	£794
12	925 – 950	£808
13	950 - 975	£817
14	975 – 1000	£834
15	1000 - 1025	£847
16	1025 - 1050	£861

OPTIONAL EXTRAS	
SAFELOCK SYSTEM KIT	£29
SUN WINGS (SET OF 2)	£118

Mondial Sun Canopy with Sun Wings
(with central leg removed)

PALMA AWNING CANOPY

The perfect extension to your awning

Compatible with a selection of Dorema full awnings / Fast and simple to attach to the awning / Two frame options

Technical Data:

Depth: 240 cm

5-22 (charcoal / grey) Sizes:

5-19 (blue / grey)

Palma Awning Canopy needs to be ordered in the same size as your awning.

Figure of 8 profile supplied as standard to attach canopy onto the awning.

blue / grey Colour:

charcoal / grey

Frame Options: 22 mm Steel

25 mm ALU

Optional Extras:

SafeLock System Kit

SafeLock System Kit

SIZE	СМ	22 MM STEEL	25 MM ALU
5	750 – 775	£284	£323
6	775 – 800	£292	£331
7	800 - 825	£298	£337
8	825 - 850	£307	£346
9	850 - 875	£317	£356
10	875 – 900	£337	£376
11	900 - 925	£346	£385
12	925 - 950	£357	£396
13	950 - 975	£370	£409
14	975 – 1000	£377	£416
15	1000 - 1025	£384	£423
16	1025 - 1050	£400	£439
17	1050 - 1075	£410	£449
18	1075 - 1100	£420	£459
19	1100 - 1125	£429	£468
20	1125 - 1150	£443	£482
21	1150 - 1175	£447	£486
22	1175 - 1200	£462	£501



Material Roof & Sides: TenCate lightweight coated polyester. Side Panels: Side panels are tied directly to the main frame. **Combined weight** (canvas + frame): Steel Frame Size 5 = 15 kg / Size 22 = 20 kg

Size 5 = 10 kg / Size 22 = 15 kg

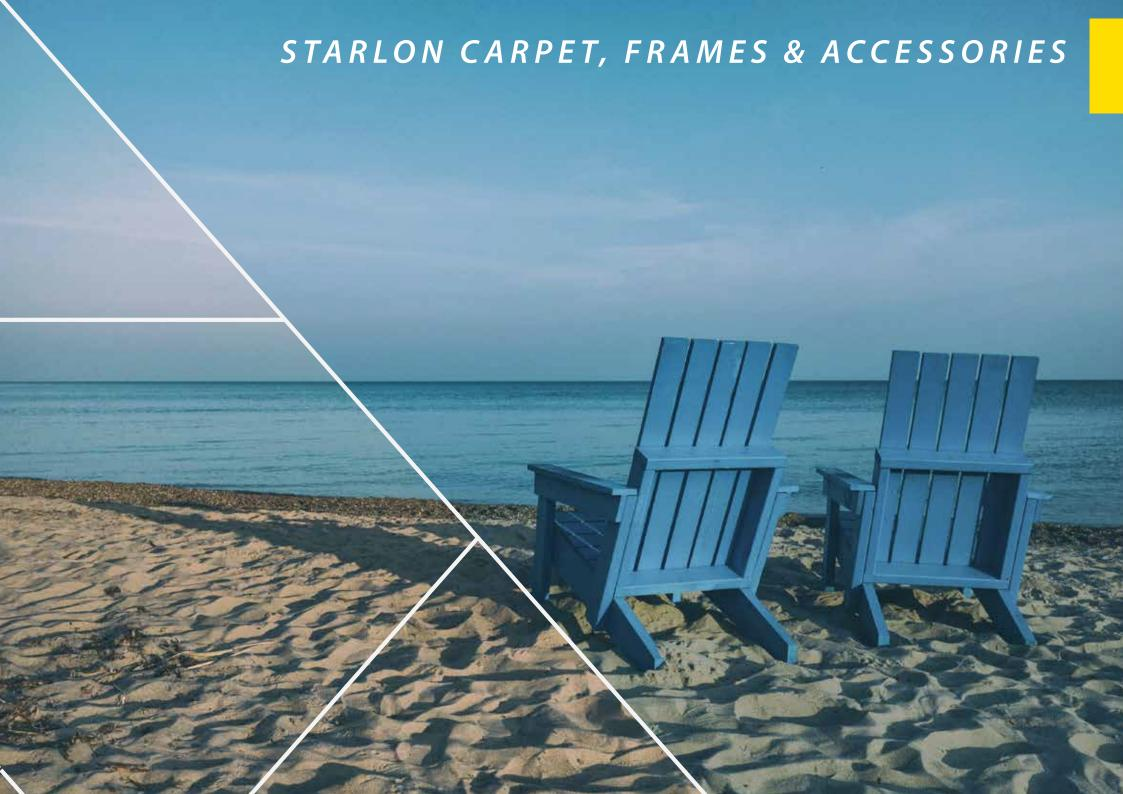
Side Panels 3 kg each

ALU Frame



OUALITY

FROM **£284**



STARLON® AWNINGCARPET

Heavy Duty, strong & durable

Dorema has developed this user friendly carpet to ensure the optimal compatibility with your new awning. Starlon is produced in two complimentary colours: Grey and Blue.

This quality carpet is hardwearing, making it suitable for weekend campers and the more enthusiastic seasonal campers. The texture is soft and comfortable especially when the little ones are running around in their bare feet.

Accidental stains such as coffee or red wine are easily removed by using a damp cloth. The construction of the weave allows the Starlon Awning Carpet to breathe making it friendly to the ground beneath.

WHICH AWNING CARPET SIZE DO I NEED? *	AWNING SIZE	CARPET SIZE
	4-5-6	400 cm
	7-8-9-10	500 cm
	11-12-13-14	600 cm
	15-16-17-18-19	700 cm
	20-21-22	800 cm

DEPTH 250 CM		DEPTH 280	СМ
250 × 400	£76	280 × 400	£85
250 × 500	£93	280 × 500	£109
250 × 600	£113	280 × 600	£126
250 × 700	£132	280 × 700	£151
250 × 800*	£156	280 × 800*	£178

DEPTH 300 CM			DEPTH 350	СМ
300 × 400	£93		350 × 400*	£126
300 × 500	£118		350 × 500*	£160
300 × 600	£137	ı	350 × 600*	£195
300 × 700	£160	ı	350 × 700*	£229
300 × 800*	£189		350 × 800*	£267

FROM





FRAMES & ACCESSORIES

STEEL, ALU & FIBRETECH PLUS FRAMES

FOR MODELS	SIZE	EASYGRIP STEEL 25mm	EASYGRIP STEEL 28mm	FIBRETECH PLUS
DAYTONA 240, GARDA 240, MULTI NOVA	4-9	£140	£190	£235
DAYTONA 240, GARDA 240, MULTI NOVA	10 - 14	£166	£216	£304
DAYTONA 240, GARDA 240, MULTI NOVA	15 - 17	£190	£257	£358
DAYTONA 240, GARDA 240, MULTI NOVA	18 - 19	£257	£257	£358
GARDA XL270, DAYTONA XL270, DAYTONA XL300	4-9	£161	£211	£256
GARDA XL270, DAYTONA XL270, DAYTONA XL300	10 - 14	£198	£248	£336
GARDA XL270, DAYTONA XL270, DAYTONA XL300	15 - 17	£229	£296	£397
GARDA XL270, DAYTONA XL270, DAYTONA XL300	18 - 19	£235	£302	£403
EMERALD 270, PRESIDENT 250, XL280, XL300	8 - 9	-	£229	£324
EMERALD 270, PRESIDENT 250, XL280, XL300	10 - 14	-	£274	£369
EMERALD 270, PRESIDENT 250, XL280, XL300	15 - 17	-	£320	£429
EMERALD 270, PRESIDENT 250, XL280, XL300	18 - 19	-	£329	£438
EMERALD 270, PRESIDENT 250, XL280, XL300	20 - 22	-	£329	£438
ROYAL 350 DE LUXE	8 - 9	-	£383	-
ROYAL 350 DE LUXE	10 - 12	-	£436	-
ROYAL 350 DE LUXE	13 - 17	-	£500	-
ROYAL 350 DE LUXE	18 -19-	-	£512	-
ROYAL 350 DE LUXE	20 - 22	-	£512	-
ONYX 270	9 - 10	-	£410	-
ONYX 270	11 - 12	-	£437	-
ONYX 270	13 - 14	-	£462	-
ONYX 270	15 -16	-	£497	-
OCTAVIA	8 - 9	£250	-	-
OCTAVIA	10-12	£255	-	-
OCTAVIA	13 -15	£299	-	-
OCTAVIA	16 -19	£304	-	-

ACCESSORIES

QUICK LOCK PAD, SET OF 3
SAFELOCK SYSTEM KIT SET OF 2
SAFELOCK SYSTEM KIT SET OF 3 (FULL AIR AWNINGS ONLY)
SAFELOCK UNIVERSAL KIT SET OF 2
INNER TENT ANNEX UNIVERSAL
LADDER STRAPS, PER SET OF TEN
EASYGRIP CLAMP: 22, 25 OR 28 MM, PER 4 INC. HEX KEY
RAIL STOPPER TO SECURE PORCH AWNINGS & CANOPIES IN THE RAIL
TEAR-AID A REPAIR SET FOR TEN CATE COATED POLYESTER
TEAR-AID B REPAIR SET FOR PVC COATED POLYESTER
ADAPTION KIT FOR THULE / OMNISTOR / FIAMMA / DOMETIC 300 CM
RECHARGEABLE CORDLESS ELECTRIC PUMP

CORDLESS ELECTRIC PUMP

High Performance, Rechargeable Electric Air Pump Integrated 12V DC battery, standard 110-240 AC DC adaptor.

ONLY £244



CURTAIN DESIGNS

The awnings can only be supplied with the curtains as illustrated in the brochure.



8159



3615











3237



FROM £109

STORMPOLE

For extra stability **FROM**

Available in Steel, Aluminium and FibreTech Plus.

SAFELOCK SYSTEM KIT (SET OF 2) Fits all current Dorema poled, full awnings & porch awnings *(Except Davos Winter Porch)* Now available for precious models for universal use. SafeLock System Kit not included.

TRIPLE SAFELOCK SYSTEM KIT (SET OF 3)

All Dorema Full Air awnings are equipped with SafeLock System buckles to attach these straps. Consisting of 3 x straps, 3 x high tension springs and 3 x large steel pegs, the Triple SafeLock System Kit is available as a must have optional extra.



FRAMES



The Steel frames offer great stability and are easy to assemble with the EasyGrip clamp system. When you have a seasonal pitch, we highly recommend to use our 28 mm steel frames for extra stability and a carefree stay.

2 ALU QUICK SYSTEM

ALU QUICK SYSTEM: The ultra light aluminium frame consists of only three major sections and three roof support poles. Each section contains a number of poles which are telescopic or are connected together with a spring system. All angle joints are made of steel.

- Lightweight (about half the weight of steel).
- No rust

3 FIBRETECH PLUS

The very latest in fibreglass frame technology, manufactured from 30 mm and 25,5 mm diameter tubing. This is a top quality woven fibreglass tube that is incredibly strong, easy to handle and simple to erect. The unique construction of the FibreTech Plus frame ensures a degree of flexibility with maximum strength at all times.

- Ultra light and flexible
- Easy to erect
- Very stable
- Long life
- New EasyGrip clamp system

4 EASY AIR FRAME SYSTEM (EAF)

The Easy Air Frame System consists of seamless TPU inner tubes that are high frequency welded on the ends. The inner tubes are protected within reinforced twin walled outer jackets. Inflation is achieved by an external single valve system that incorporates isolation valves which isolate each section of the main air frame. This also helps to preserve the air pressure within each inner tube. For rapid deflation, simply open the isolation valves and release the the air pressure from external multi-valves which are located at the front of the awning. The Easy Air Frame is only inflated to 8 -10 psi (max.) and makes the pitching of the air awning fast and simple.





FRAME COMPOSITION

Awnings

VERANDA, ROOF SUPPORT, STORM AND CANOPY POLES

AWNINGS (SIZE)

3-9: 3 Roof support poles & 3 Stormpoles 10-14: 5 Roof support poles & 3 Stormpoles 15-22: 5 Roof support poles & 5 Stormpoles

DAYTONA - MULTINOVA -GARDA RANGE



Size 3-9 Size 10-14 Size 15-19

EMERALD 270-PRESIDENT RANGE



Size 6-9 Size 10-14 Size 15-19

ROYAL 350 DE LUXE (SIZE)

8 & 9: 3 Roof support poles & 3 Stormpoles 10-12: 5 Roof support poles & 3 Stormpoles 13-22: 5 Roof support poles & 5 Stormpoles

ROYAL 350 DE LUXE



Size 8-9 Size

Size 10-12 S

Size 18-22

ROUND AWNINGS (SIZE)

8-12: 5 Roof support poles & 3 Stormpoles 13-19: 5 Roof support poles & 5 Stormpoles

OCTAVIA



Size 8-9 Size 10-12 Size 13-19

ONYX 270



Size 9 - 12 Size 13 - 16



QUICKLOCK PADS

Supplied as standard with all Dorema full poled awnings, Davos winter porch, Vario, Panorama and Mondial Sun Canopies.

VERANDA POLE STEEL, ADJUSTABLE (120 - 215 cm) VERANDA POLE STEEL, ADJUSTABLE (195 - 280 cm) VERANDA POLE STEEL, ADJUSTABLE (270 - 355 cm) VERANDA POLE ALUMINIUM, ADJUSTABLE (120 - 215 cm) VERANDA POLE ALUMINIUM, ADJUSTABLE (195 - 280 cm) VERANDA POLE ALUMINIUM, ADJUSTABLE (270 - 355 cm) VERANDA POLE FIRRETECH PLUS, AD JUSTARI E (115 - 210 cm) VERANDA POLE FIBRETECH PLUS, ADJUSTABLE (210 - 285 cm) VERANDA POLE FIBRETECH PLUS, ADJUSTABLE (270 - 340 cm) ROOF SUPPORT POLE STEEL 25 mm, ADJUSTABLE UP TO 250 cm ROOF SUPPORT POLE STEEL 28 mm, ADJUSTABLE UP TO 250 cm ROOF SUPPORT POLE STEEL 25 mm, ADJUSTABLE 250 - 300 cm ROOF SUPPORT POLE STEEL 28 mm, ADJUSTABLE 250 - 300 cm ROOF SUPPORT POLE ALUMINIUM 25 mm. ADJUSTABLE UP TO 250 cm ROOF SUPPORT POLE ALUMINIUM 28 mm, ADJUSTABLE UP TO 250 cm ROOF SUPPORT POLE ALUMINIUM 28 mm. ADJUSTABLE 250 - 300 cm ROOF SUPPORT POLE FIBRETECH PLUS, ADJUSTABLE UP TO 250 cm ROOF SUPPORT POLE FIBRETECH PLUS. ADJUSTABLE (250 -275 cm)

STORMPOLE STEEL 25 mm, ADJUSTABLE STORMPOLE STEEL 28 mm, ADJUSTABLE STORMPOLE ALUMINIUM, ADJUSTABLE STORMPOLE FIBRETECH PLUS, ADJUSTABLE CANOPY POLE STEEL, SIZE 5 - 9 (115 - 210 cm) *(COMPLETE SET)* CANOPY POLE STEEL, SIZE 10 - 16 (210 - 295 cm) *(COMPLETE SET)* CANOPY POLE STEEL, SIZE 17 - 19 (290 - 360 cm) *(COMPLETE SET)* CANOPY POLE ALUMINIUM, SIZE 5 - 9 (115 - 210 cm) *(COMPLETE SET)* CANOPY POLE ALUMINIUM, SIZE 10 - 16 (210 - 295 cm) *(COMPLETE SET) CANOPY POLE ALUMINIUM, SIZE 17 - 19 (290 - 360 cm) *(COMPLETE SET)* CANOPY POLE FIBRETECH PLUS, SIZE 5 - 9 (115 - 205 cm) *(COMPLETE SET)* CANOPY POLE FIBRETECH PLUS, SIZE 10 - 16 (210 - 290 cm) *(COMPLETE SET)* CANOPY POLE FIBRETECH PLUS, SIZE 17 - 19 (270 - 340 cm) *(COMPLETE SET)*



